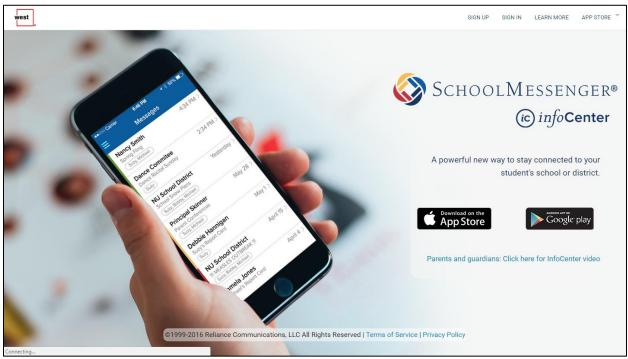


School Messenger: Contact Preferences

School Messenger allows legal guardian contacts of SJCSD students the ability to control how they receive non-emergency communications, either by Phone, Text, Email, or any combination of these methods.

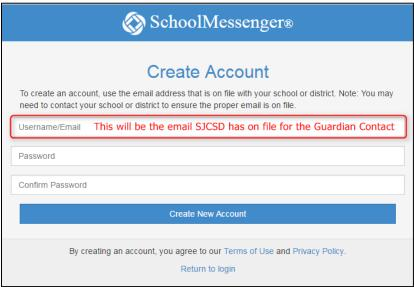
1. Navigate to: infocenter.schoolmessenger.com



2. If you haven't already signed up through InfoCenter, click the "SIGN UP" link.



3. The Username/Email will need to be the email address on file with your school.



You can verify the email for your SJCSD contact in Home Access Center in the "Registration" Tab.

3-1



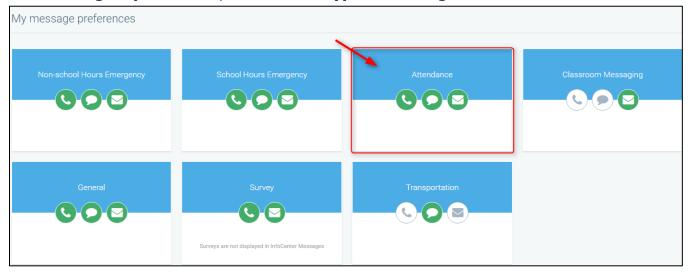
School Messenger: Contact Preferences

4. After you are logged into your InfoCenter account, navigate to "Preferences".

This is where you can choose the way you receive Non-Emergency Messages (Phone, Text, Email)

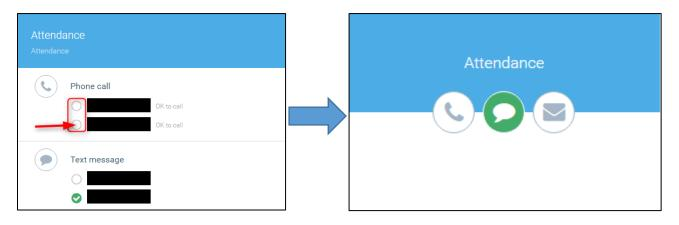


5. To change a preference, click on the type of message



6. Select/Unselect inside each section to choose what content will be sent to what number/email.

Leave all selections in a section blank if you do not want to be contacted using that method (Example: leave Phone call section and Email section blank if you ONLY want to receive Text messages).



*Note: Text Messages will only be sent to numbers that have opted-in to the School Messenger system by texting "Y" to 67587.

6-2